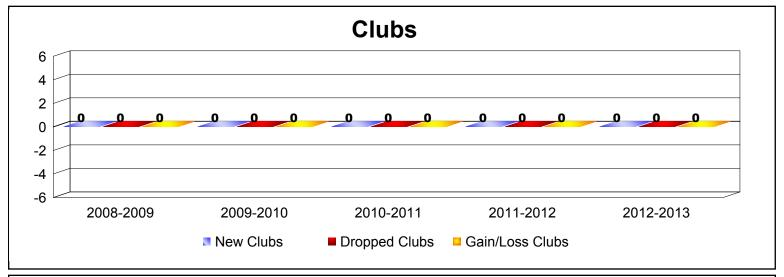
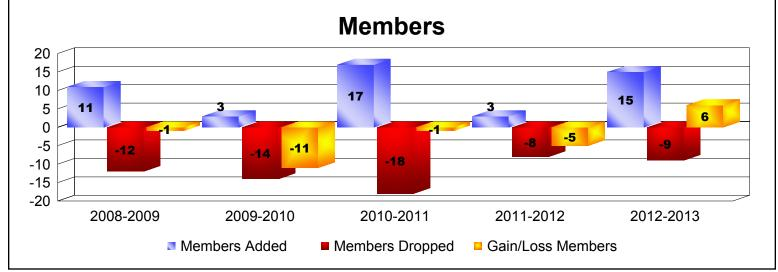
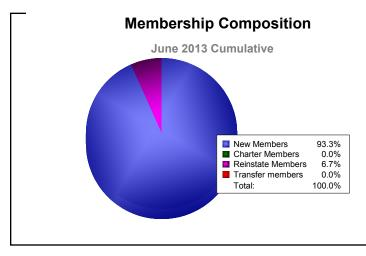
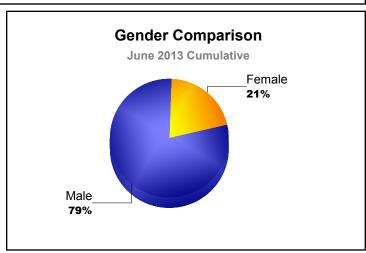
Year	New Clubs	Dropped Clubs	Gain/ Loss Clubs	New Members	Charter Members	Reinstate Members	Transfer Members	Total Member Added	Total Members Dropped	Gain/ Loss Members
2008-2009	0	0	0	11	0	0	0	11	-12	-1
2009-2010	0	0	0	3	0	0	0	3	-14	-11
2010-2011	0	0	0	11	0	2	4	17	-18	-1
2011-2012	0	0	0	2	0	0	1	3	-8	-5
2012-2013	0	0	0	14	0	1	0	15	-9	6
Average	0	0	0	8	0	1	1	10	-12	-2





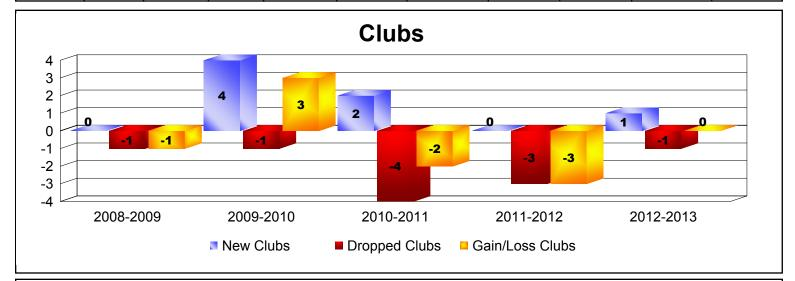


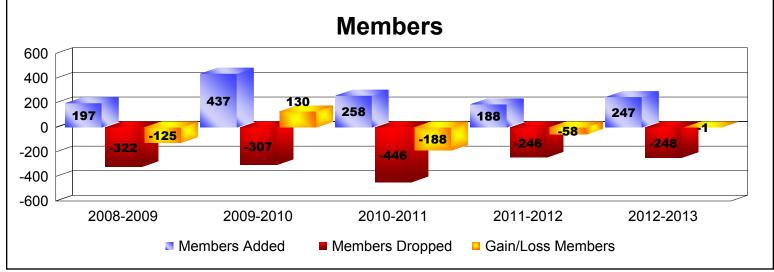


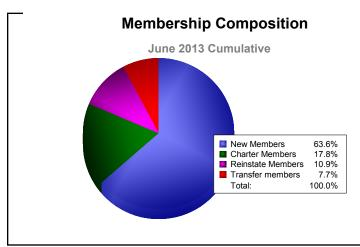
MBR0065 Page 1 of 2 9/12/2013 11:21:03AM

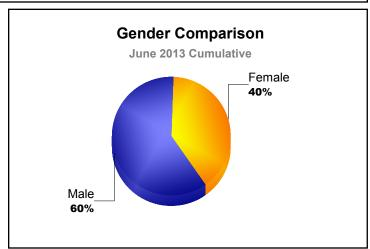
District 46 NEVADA As of June 2013 Cumulative

Year	New Clubs	Dropped Clubs	Gain/ Loss Clubs	New Members	Charter Members	Reinstate Members	Transfer Members	Total Member Added	Total Members Dropped	Gain/ Loss Members
2008-2009	0	-1	-1	168	10	3	16	197	-322	-125
2009-2010	4	-1	3	232	137	39	29	437	-307	130
2010-2011	2	-4	-2	159	51	19	29	258	-446	-188
2011-2012	0	-3	-3	135	0	25	28	188	-246	-58
2012-2013	1	-1	0	157	44	27	19	247	-248	-1
Average	1	-2	-1	170	48	23	24	265	-314	-48









MBR0065 Page 2 of 2 9/12/2013 11:21:03AM